



MONTAGUE TOWNSHIP POLICE SERVICES BOARD AGENDA

COUNCIL CHAMBERS

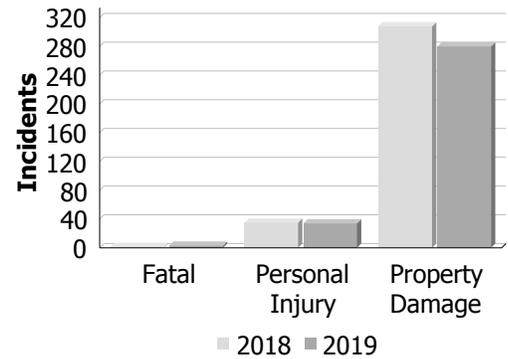
THURSDAY JANUARY 23RD, 2020

- 1. Opening of Meeting**
- 2. Adoption of Minutes:**
- 3. Delegations**
- 4. Concerns of the Public**
- 5. Lanark County O.P.P. Detachment**
 - a) Q4 Stats
- 6. Correspondence**
- 7. Discussion:**
 - a) Communications for 2020 – Plan
 - b) Contract Renewal
 - c) Provincial Member Update
- 8. Adjournment and Date of Next Meeting**

**Police Services Board Report for Lanark County
Collision Reporting System
October to December - 2019**

Motor Vehicle Collisions by Type

Incidents	October to December			Year to Date - December		
	2018	2019	% Change	2018	2019	% Change
Fatal	1	3	200.0%	6	11	83.3%
Personal Injury	35	34	-2.9%	151	114	-24.5%
Property Damage	308	280	-9.1%	823	840	2.1%
Total	344	317	-7.8%	980	965	-1.5%



Fatalities in Detachment Area

Incidents		October to December			Year to Date - December		
		2018	2019	% Change	2018	2019	% Change
Motor Vehicle Collision	Fatal Incidents	0	3	--	3	11	266.7%
	Alcohol Related	0	1	--	0	2	--
Off-Road Vehicle	Fatal Incidents	0	0	--	2	0	-100.0%
	Alcohol Related	0	0	--	1	0	-100.0%
Motorized Snow Vehicle	Fatal Incidents	1	0	-100.0%	1	0	-100.0%
	Alcohol Related	0	0	--	0	0	--

Persons Killed	October to December			Year to Date - December		
	2018	2019	% Change	2018	2019	% Change
Motor Vehicle Collision	0	4	--	3	12	300.0%
Off-Road Vehicle	0	0	--	2	0	-100.0%
Motorized Snow Vehicle	1	0	-100.0%	1	0	-100.0%

Detachment: 3N - LANARK COUNTY

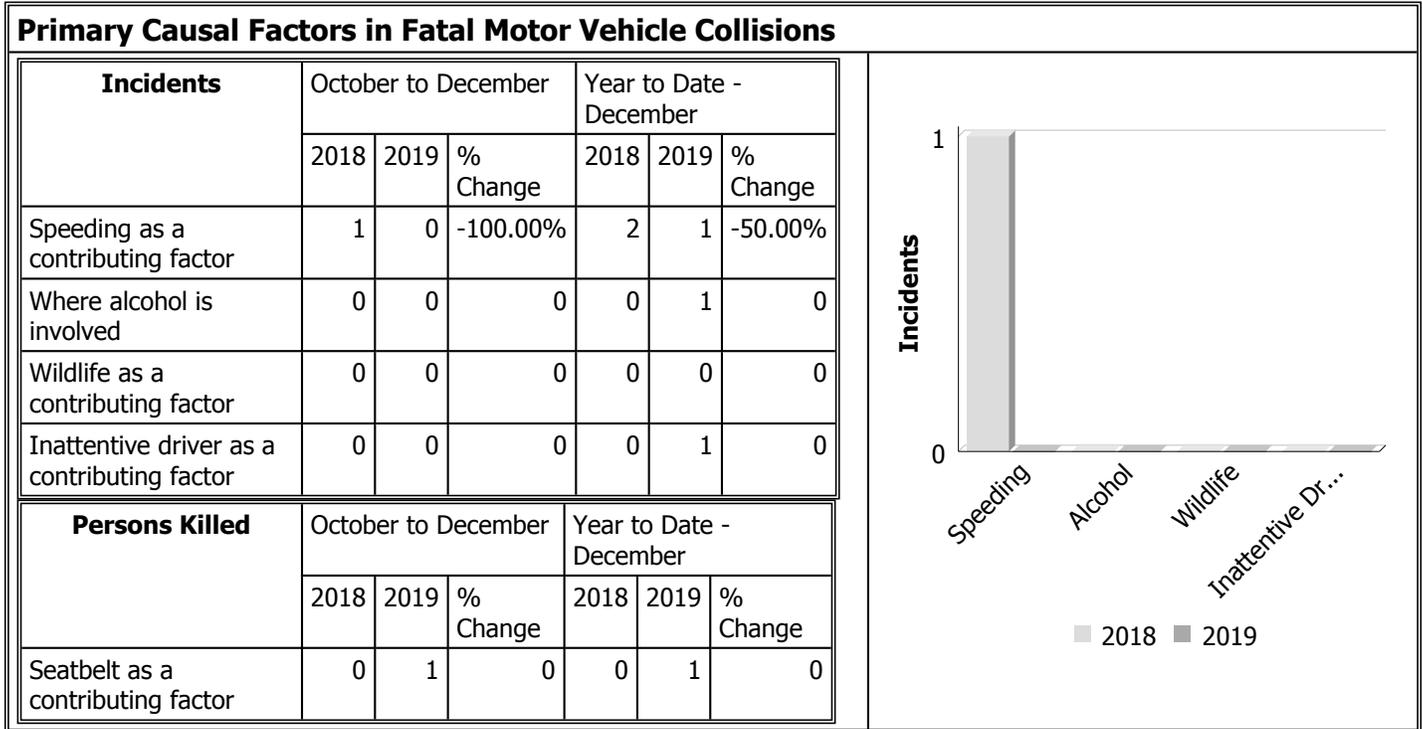
Location code(s): 3N00-LANARK COUNTY, 3N30-CARLTON PLACE

Data source date:
2020/01/19

Report Generated by:
Padiachi, Karuna

Report Generated on:
Jan 20, 2020 1:18:13 PM
PP-CSC-Operational Planning-4300

**Police Services Board Report for Lanark County
Collision Reporting System
October to December - 2019**



Data Utilized

- SQL online application reporting system – OPP CRS 2.3.09
- Collision Reporting System Business Intelligence Cube

Detachment: 3N - LANARK COUNTY

Location code(s): 3N00-LANARK COUNTY, 3N30-CARLTON PLACE

Data source date:
2020/01/19

Report Generated by:
Padiachi, Karuna

Report Generated on:
Jan 20, 2020 1:18:13 PM
PP-CSC-Operational Planning-4300

**Police Services Board Report for Lanark County
2019/Oct to 2019/Dec**

Public Complaints	
Policy	0
Service	0
Conduct	0

Date information collected from Professional Standards Bureau Commander Reports: 2020-01-20

Data Source

Ontario Provincial Police, Professional Standards Bureau Commander Reports

- Includes all public policy, service and conduct complaints submitted to the Office of the Independent Police Review Director (OIPRD)

Secondary Employment

Daily Activity Reporting Patrol Hours	
Total Hours	2019/Oct to 2019/Dec
Number of Cruiser Patrol Hours	2,226.75
Number of Motorcycle Patrol Hours	0.00
Number of Marine Patrol Hours	0.00
Number of ATV Patrol Hours	0.00
Number of Snowmobile Patrol Hours	0.00
Number of Bicycle Patrol Hours	0.00
Number of Foot Patrol Hours	176.75
Number of School Patrol Hours	50.50

Data source (Daily Activity Reporting System) date: 2020/01/17

Detachment: 3N - LANARK COUNTY

Location code(s): 3N00 - LANARK COUNTY, 3N30 - CARLTON PLACE

Report Generated by:

Padiachi, Karuna

Report Generated on:

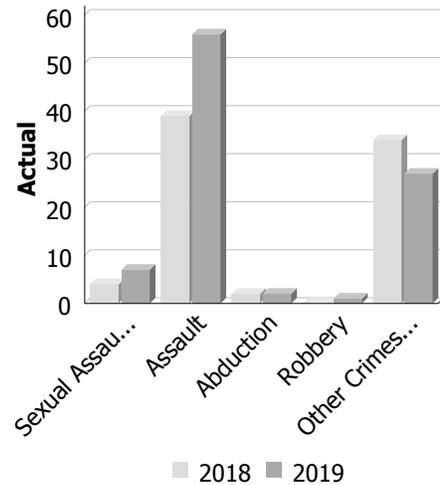
Jan 20, 2020 1:15:21 PM

PP-CSC-Operational Planning-4300

**Police Services Board Report for Lanark County
Records Management System
October to December - 2019**

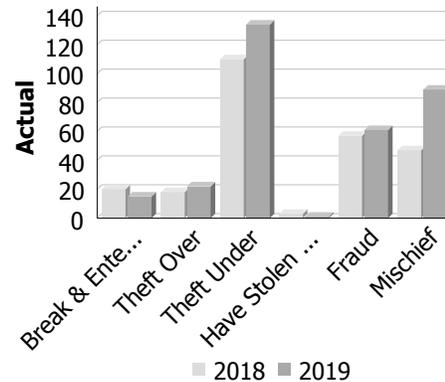
Violent Crime

Actual	October to December			Year to Date - December		
	2018	2019	% Change	2018	2019	% Change
Murder	0	0	--	0	0	--
Other Offences Causing Death	0	0	--	1	0	-100.0%
Attempted Murder	0	0	--	1	0	-100.0%
Sexual Assault	4	7	75.0%	42	46	9.5%
Assault	39	56	43.6%	184	219	19.0%
Abduction	2	2	0.0%	5	4	-20.0%
Robbery	0	1	--	3	4	33.3%
Other Crimes Against a Person	34	27	-20.6%	125	129	3.2%
Total	79	93	17.7%	361	402	11.4%



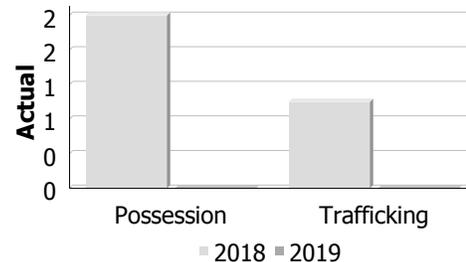
Property Crime

Actual	October to December			Year to Date - December		
	2018	2019	% Change	2018	2019	% Change
Arson	0	0	--	0	0	--
Break & Enter	20	15	-25.0%	101	87	-13.9%
Theft Over	18	22	22.2%	62	64	3.2%
Theft Under	110	134	21.8%	388	474	22.2%
Have Stolen Goods	3	1	-66.7%	14	13	-7.1%
Fraud	57	61	7.0%	217	256	18.0%
Mischief	47	89	89.4%	249	266	6.8%
Total	255	322	26.3%	1,031	1,160	12.5%



Drug Crime

Actual	October to December			Year to Date - December		
	2018	2019	% Change	2018	2019	% Change
Possession	2	0	-100.0%	26	3	-88.5%
Trafficking	1	0	-100.0%	14	1	-92.9%
Importation and Production	0	0	--	4	0	-100.0%
Total	3	0	-100.0%	44	4	-90.9%



Detachment: 3N - LANARK COUNTY

Location code(s): 3N00 - LANARK COUNTY, 3N30 - CARLETON PLACE

Data source date:

2020/01/18

Report Generated by:

Padiachi, Karuna

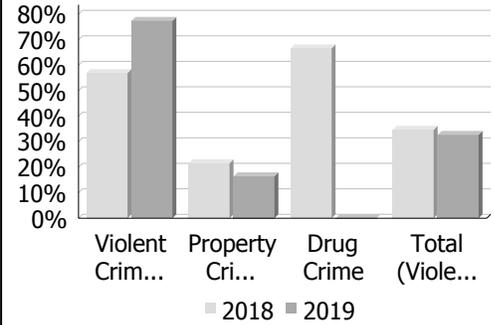
Report Generated on:

Jan 20, 2020 1:21:44 PM

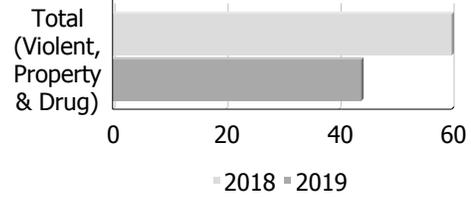
PP-CSC-Operational Planning-4300

**Police Services Board Report for Lanark County
Records Management System
October to December - 2019**


Clearance Rate						
Clearance Rate	October to December			Year to Date - December		
	2018	2019	Difference	2018	2019	Difference
Violent Crime	57.0%	77.4%	20.5%	77.0%	68.9%	-8.1%
Property Crime	21.6%	16.5%	-5.1%	20.4%	18.4%	-2.0%
Drug Crime	66.7%	--	--	75.0%	75.0%	0.0%
Total (Violent, Property & Drug)	34.7%	32.7%	-2.0%	40.1%	34.5%	-5.6%



Unfounded						
Unfounded	October to December			Year to Date - December		
	2018	2019	% Change	2018	2019	% Change
Total (Violent, Property & Drug)	60	44	-26.7%	359	243	-32.3%



Criminal Record and Vulnerable Sector Screening Checks						
Actual	October to December			Year to Date - December		
	2018	2019	% Change	2018	2019	% Change
Criminal Record Checks	181	160	-11.6%	868	765	-11.9%
Vulnerable Sector Screening Checks	1,030	799	-22.4%	3,851	3,499	-9.1%



Data contained within this report is dynamic in nature and numbers will change over time as the Ontario Provincial Police continue to investigate and solve crime.

Data Utilized

- Major Crimes
- Niche RMS All Offence Level Business Intelligence Cube

Detachment: 3N - LANARK COUNTY

Location code(s): 3N00 - LANARK COUNTY, 3N30 - CARLETON PLACE

Data source date:

2020/01/18

Report Generated by:

Padiachi, Karuna

Report Generated on:

Jan 20, 2020 1:21:44 PM

PP-CSC-Operational Planning-4300

Reported	3050 - Beckwith											
	2018					2019					% Change	% Change
	Q1	Q2	Q3	Q4	All Quarters	Q1	Q2	Q3	Q4	All Quarters		
1330 - Sexual Assault	3	0	1	0	4	1	3	1	0	5	25%	56%
1430 - Assault-Level 1	0	4	2	3	9	2	6	5	5	18	100%	12%
3410 - Bail Violations -Master code	0	0	1	1	2	1	6	0	0	7	250%	-9%
3520 - Breach of Probation	0	3	0	2	5	1	3	2	0	6	20%	-50%
4 - Drugs	1	0	0	0	1	0	0	0	0	0	-100%	-71%
8506 - Domestic Disturbance	4	12	12	7	35	6	9	15	13	43	23%	7%
8870 - R.I.D.E. (RIDE)	16	14	6	21	57	24	6	4	20	54	-5%	16%
8892 - 911 call / 911 hang up	16	23	25	23	87	26	37	57	46	166	91%	42%
2120 - Break & Enter	0	2	3	1	6	2	3	0	2	7	17%	-28%
2140 - Theft Under -master code	2	4	4	3	13	0	8	6	3	17	31%	33%
2142 - Theft FROM Motor Vehicle Under \$5,000	1	2	2	2	7	4	4	3	1	12	71%	-11%
2170 - Mischief - master code	0	4	5	4	13	1	5	3	7	16	23%	32%
8523 - Noise Complaint -Master code	2	9	14	8	33	1	9	9	5	24	-27%	-10%
8888 - Family Dispute	6	18	6	10	40	1	3	9	11	24	-40%	-10%
8521 - MVC (MOTOR VEHICLE COLLISION) -Master code	29	24	7	26	86	15	14	21	27	77	-10%	12%
7 - Driving Offences	1	2	6	5	14	0	2	2	3	7	-50%	-15%
8501 - Alarm -Master code	10	13	11	11	45	17	9	9	12	47	4%	8%
8535 - Trouble with Youth	0	4	2	1	7	1	4	2	2	9	29%	-9%
Grand Total (% Change is Average Total)	91	138	107	128	464	103	131	148	157	539	25%	0%

Reported	3053 - Drummond-North Elmsley (Old Association)										% Change
	2018					2019					
	Q1	Q2	Q3	Q4	All Quarters	Q1	Q2	Q3	Q4	All Quarters	
1330 - Sexual Assault	0	2	2	0	4	0	1	1	0	2	-50%
1430 - Assault-Level 1	3	4	5	2	14	2	3	5	1	11	-21%
3410 - Bail Violations -Master code	1	2	1	1	5	1	0	1	4	6	20%
3520 - Breach of Probation	1	3	3	0	7	4	0	0	2	6	-14%
4 - Drugs	0	3	2	0	5	0	0	1	1	2	-60%
8506 - Domestic Disturbance	9	15	15	9	48	6	9	6	9	30	-38%
8870 - R.I.D.E. (RIDE)	20	21	10	16	67	21	17	15	20	73	9%
8892 - 911 call / 911 hang up	27	30	41	43	141	48	87	84	63	282	100%
2120 - Break & Enter	4	9	7	2	22	2	1	5	2	10	-55%
2140 - Theft Under -master code	6	9	12	7	34	2	6	6	5	19	-44%
2142 - Theft FROM Motor Vehicle Under \$5,000	1	1	2	1	5	0	0	2	28	30	500%
2170 - Mischief - master code	6	14	19	5	44	3	5	8	11	27	-39%
8523 - Noise Complaint -Master code	3	3	9	4	19	3	3	7	1	14	-26%
8888 - Family Dispute	10	14	16	13	53	6	20	12	4	42	-21%
8521 - MVC (MOTOR VEHICLE COLLISION) -Master code	33	26	27	68	154	34	29	25	69	157	2%
7 - Driving Offences	6	17	11	4	38	3	1	3	2	9	-76%
8501 - Alarm -Master code	11	10	16	16	53	16	15	17	17	65	23%
8535 - Trouble with Youth	2	1	7	0	10	1	4	3	1	9	-10%
Grand Total (% Change is Average Total)	143	184	205	191	723	152	201	201	240	794	11%

Reported	3052 - Lanark Highlands												
	2018					2019							
	Q1	Q2	Q3	Q4	All Quarters	Q1	Q2	Q3	Q4	All Quarters	% Change	% Change	
1330 - Sexual Assault	3	0	1	0	4	0	0	2	0	2	-50%	-36%	
1430 - Assault-Level 1	2	3	3	4	12	2	4	3	2	11	-8%	-18%	
3410 - Bail Violations -Master code	0	0	2	3	5	0	2	2	1	5	0%	7%	
3520 - Breach of Probation	0	1	4	0	5	1	3	2	0	6	20%	-9%	
4 - Drugs	0	0	4	0	4	0	0	0	0	0	-100%	-50%	
8506 - Domestic Disturbance	6	14	13	6	39	9	7	10	17	43	10%	27%	
8870 - R.I.D.E. (RIDE)	7	0	9	11	27	11	12	5	24	52	93%	24%	
8892 - 911 call / 911 hang up	19	21	27	16	83	30	54	73	37	194	134%	87%	
2120 - Break & Enter	3	5	5	5	18	0	5	5	1	11	-39%	21%	
2140 - Theft Under -master code	5	7	10	7	29	0	4	6	1	11	-62%	18%	
2142 - Theft FROM Motor Vehicle Under \$5,000	0	0	1	1	2	0	0	0	0	0	-100%	74%	
2170 - Mischief - master code	4	4	4	1	13	2	6	4	2	14	8%	22%	
8523 - Noise Complaint -Master code	2	3	3	3	11	0	4	4	1	9	-18%	-30%	
8888 - Family Dispute	8	11	7	13	39	6	6	7	4	23	-41%	67%	
8521 - MVC (MOTOR VEHICLE COLLISION) -Master code	60	33	29	75	197	39	36	32	63	170	-14%	-1%	
7 - Driving Offences	2	1	9	1	13	3	1	4	2	10	-23%	-39%	
8501 - Alarm -Master code	4	8	13	10	35	14	5	17	4	40	14%	-5%	
8535 - Trouble with Youth	3	1	2	5	11	1	2	2	1	6	-45%	-34%	
Grand Total (% Change is Average Total)	128	112	146	161	547	118	151	178	160	607	-12%	7%	

Reported	3057 - Montague										% Change
	2018					2019					
	Q1	Q2	Q3	Q4	All Quarters	Q1	Q2	Q3	Q4	All Quarters	
1330 - Sexual Assault	0	1	1	0	2	0	1	0	1	2	0%
1430 - Assault-Level 1	2	3	3	2	10	1	0	3	1	5	-50%
3410 - Bail Violations -Master code	1	0	2	1	4	0	1	1	1	3	-25%
3520 - Breach of Probation	0	0	1	0	1	0	0	1	0	1	0%
4 - Drugs	1	0	0	0	1	0	0	0	0	0	-100%
8506 - Domestic Disturbance	11	9	11	4	35	5	6	11	6	28	-20%
8870 - R.I.D.E. (RIDE)	8	3	4	10	25	7	4	2	10	23	-8%
8892 - 911 call / 911 hang up	5	11	18	15	49	21	19	26	23	89	82%
2120 - Break & Enter	3	3	2	1	9	1	4	3	1	9	0%
2140 - Theft Under -master code	5	2	7	4	18	3	2	8	2	15	-17%
2142 - Theft FROM Motor Vehicle Under \$5,000	1	0	2	2	5	0	1	0	14	15	200%
2170 - Mischief - master code	3	7	3	5	18	1	3	7	8	19	6%
8523 - Noise Complaint -Master code	0	3	3	0	6	0	1	7	1	9	50%
8888 - Family Dispute	6	4	1	3	14	6	4	11	4	25	79%
8521 - MVC (MOTOR VEHICLE COLLISION) -Master code	18	15	16	36	85	15	13	24	21	73	-14%
7 - Driving Offences	4	0	1	1	6	1	0	0	9	10	67%
8501 - Alarm -Master code	6	3	11	7	27	7	3	12	6	28	4%
8535 - Trouble with Youth	0	1	1	2	4	0	2	1	2	5	25%
Grand Total (% Change is Average Total)	74	65	87	93	319	68	64	117	110	359	15%

Reported	3049 - Tay Valley Township										% Change
	2018					2019					
	Q1	Q2	Q3	Q4	All Quarters	Q1	Q2	Q3	Q4	All Quarters	
1330 - Sexual Assault	1	3	3	2	9	2	2	2	1	7	-22%
1430 - Assault-Level 1	6	3	4	5	18	9	13	5	6	33	83%
3410 - Bail Violations -Master code	2	1	2	0	5	3	2	3	1	9	80%
3520 - Breach of Probation	2	0	1	1	4	1	1	1	1	4	0%
4 - Drugs	3	0	1	0	4	1	0	0	0	1	-75%
8506 - Domestic Disturbance	5	7	12	4	28	6	5	8	6	25	-11%
8870 - R.I.D.E. (RIDE)	17	17	18	22	74	32	27	23	30	112	51%
8892 - 911 call / 911 hang up	17	25	38	33	113	29	40	82	49	200	77%
2120 - Break & Enter	2	5	2	2	11	1	3	5	1	10	-9%
2140 - Theft Under -master code	2	9	9	7	27	0	6	3	4	13	-52%
2142 - Theft FROM Motor Vehicle Under \$5,000	0	0	0	0	0	1	0	0	2	3	300%
2170 - Mischief - master code	2	5	3	4	14	6	4	2	2	14	0%
8523 - Noise Complaint -Master code	0	2	4	2	8	0	3	4	1	8	0%
8888 - Family Dispute	6	8	9	4	27	3	6	10	3	22	-19%
8521 - MVC (MOTOR VEHICLE COLLISION) -Master code	33	24	30	57	144	30	27	41	51	149	3%
7 - Driving Offences	4	3	7	5	19	3	3	1	4	11	-42%
8501 - Alarm -Master code	4	8	19	7	38	11	10	6	6	33	-13%
8535 - Trouble with Youth	2	3	2	1	8	1	2	0	0	3	-63%
Grand Total (% Change is Average Total)	108	123	164	156	551	139	154	196	168	657	16%